Select Health of South Carolina Medical Specialty Solutions

Provider Training Presented by: Charmaine S. Everett



National Imaging Associates, Inc. (NIA) Program Agenda 🔶



Introduction to NIA



Our Program

- Authorization Process
- Other Program Components
- Provider Tools and Contact Information





Questions and Answers



NIA Specialty Solutions

National Footprint / Medicaid Experience



Since 1995 – delivering Medical Specialty Solutions; one of the *goto* care partners in industry.

91 health plans/markets – partnering with NIA for management of Medical Specialty Solutions.

33.69M national lives – participating in an NIA Medical Specialty Solutions Program nationally.

 \bigcirc

Diverse populations – Medicaid, Exchanges, Medicare, Commercial, FEP, Provider Entities.

Medicaid/Medicare Expertise/Insights



54 Medicaid plans/markets with NIA Medical Specialty Solutions in place.

18.65M Medicaid lives – in addition to 2.15M Medicare Advantage lives participating in an NIA Medical Specialty Solutions program nationally.

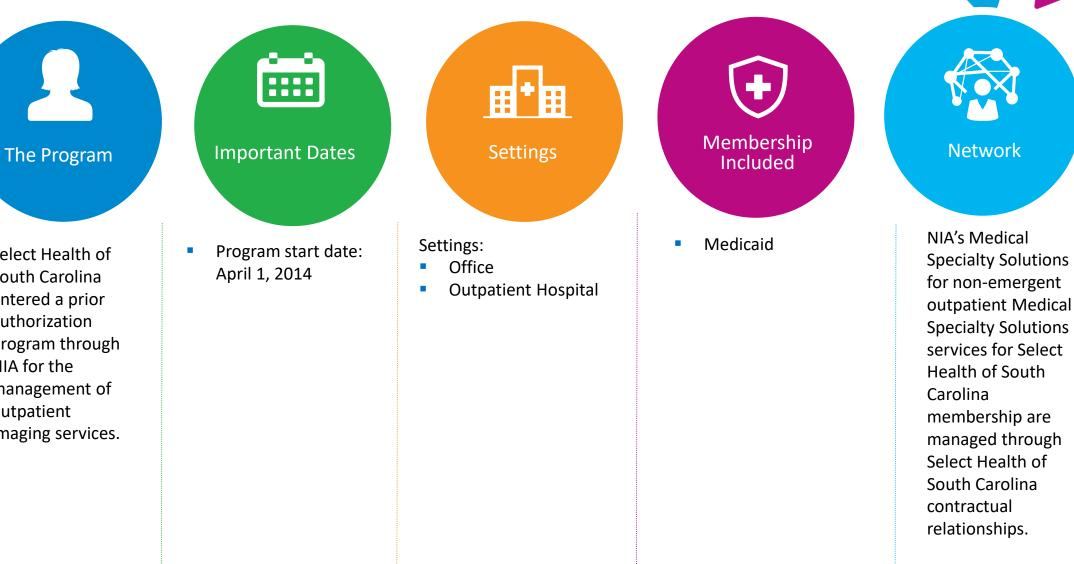
Intensive Clinical Specialization & Breadth

Specialized Physician Teams

- 160+ actively practicing, licensed, board-certified physicians
- 28 specialties and sub-specialties

NIA's Prior Authorization Program

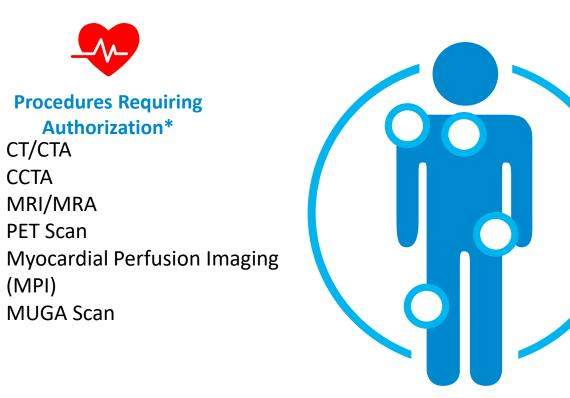
Select Health of South Carolina entered a prior authorization program through NIA for the management of outpatient imaging services.



membership are managed through Select Health of South Carolina

NIA's Prior Authorization Program

Effective April 1, 2014: Any services rendered after **April 1, 2014** require authorization. Only non-emergent procedures performed in an outpatient setting require authorization with NIA.





Excluded from the Program Procedures Performed in the following Settings:

- Hospital Inpatient
- Observation
- Emergency Room
- Urgent Care
- Surgery Center



List of CPT Procedure Codes Requiring Prior Authorization



Review Claims/Utilization Review Matrix to determine CPT codes managed by NIA.



CPT Codes and their Allowable Billable Groupings.



Located on <u>RadMD.com</u>.



Defer to Select Health of South Carolina's Policies for Procedures not on Claims/Utilization Review Matrix.



Select Health of South Carolina Utilization Review Matrix 2023

The matrix below contains all of the CPT 4 codes for which National Imaging Associates, Inc. (NIA) manages on behalf of Select Health of South Carolina. This matrix is designed to assist in the resolution of claims adjudication and claims questions related to those services authorized by NIA. The "Allowable Billed Groupings" is meant to outline that if a given procedure is authorized, that any one of the listed procedure codes could be submitted on a claim representing that service. This assumes that the member is eligible at the time of the service, that appropriate rebunding rules are applied, that the claim includes an appropriate diagnosis code for the CPT code and that the service is performed within the validity period.

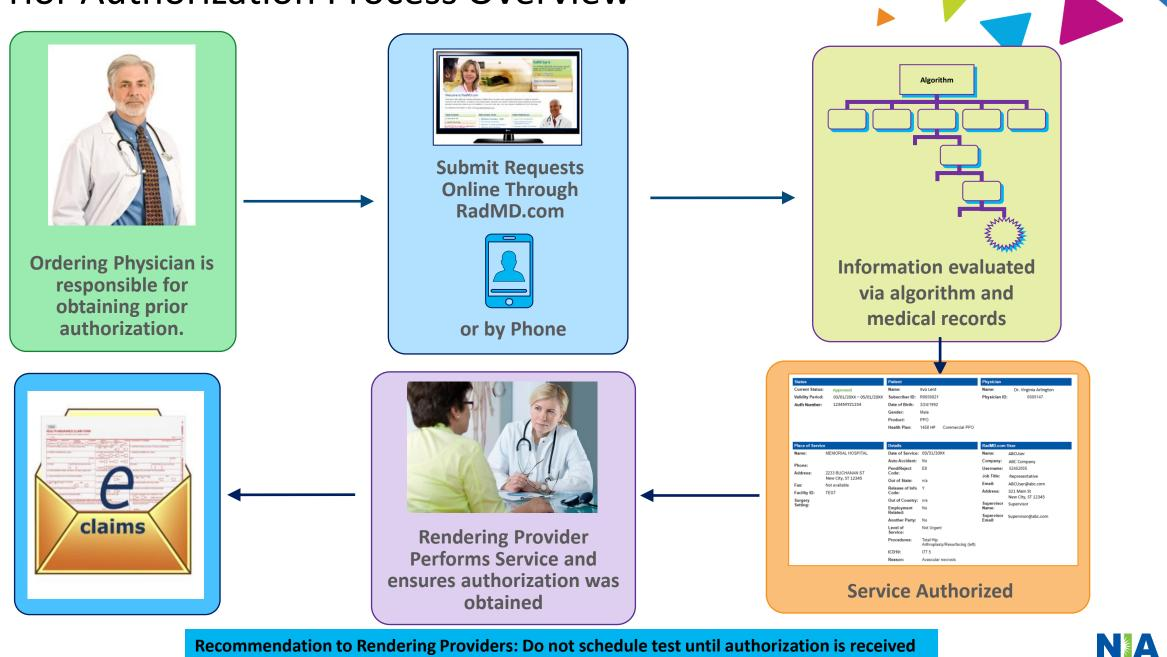
If a family of CPT codes is not listed in this matrix, an exact match is required between the authorized CPT code and the billed CPT code. If the exact match does not occur, the charge should be adjudicated accordingly.

*Please note: Services rendered in an Emergency Room, Observation Room, Surgery Center or Hospital Inpatient setting are not managed by NIA.

Authorized	Description	Allowable Billed Groupings
CPT Code		
70336	MRI Temporomandibular Joint	70336
70450	CT Head/Brain	70450, 70460, 70470, +0722T
70480	CT Orbit	70480, 70481, 70482, +0722T
70486	CT Maxillofacial/Sinus	70486, 70487, 70488, 76380,
		+0722T
70490	CT Soft Tissue Neck	70490, 70491, 70492, +0722T
70496	CT Angiography, Head	70496
70498	CT Angiography, Nec	70498
70540	MRI Orbit, Face, and/or Neck	70540, 70542, 70543, +0698T
70551	MRI Internal Auditory Canal	70551, 70552, 70553, 70540,
	-	70542, 70543, +0698T
70544	MRA Head	70544, 70545, 70546
70547	MRA Neck	70547, 70548, 70549
70551	MRI Brain	70551, 70552, 70553, +0698T
70554	Functional MRI Brain	70554, 70555
71250	CT Chest	71250, 71260, 71270, 71271,
		+0722T
71271	Low Dose CT for Lung Cancer Screening	71271
71275	CT Angiography, Chest (non coronary)	71275
71550	MRI Chest	71550, 71551, 71552, +0698T
71555	MRA Chest (excluding myocardium)	71555
72125	CT Cervical Spine	72125, 72126, 72127, +0722T
72128	CT Thoracic Spine	72128, 72129, 72130, +0722T
72131	CT Lumbar Spine	72131, 72132, 72133, +0722T
72141	MRI Cervical Spine	72141, 72142, 72156, +0698T

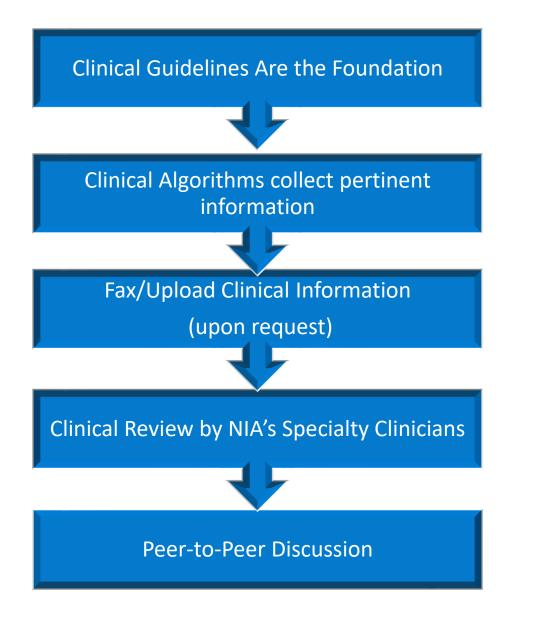


Prior Authorization Process Overview



Recommendation to Rendering Providers: Do not schedule test until authorization is received

NIA's Clinical Foundation & Review



- Clinical guidelines were developed by practicing specialty physicians, through literature reviews and evidenced-based research. Guidelines are reviewed and mutually approved by the Plan and NIA Medical Officers and clinical experts. Clinical Guidelines are available on RadMD.com
- Algorithms are a branching structure that changes depending upon the answer to each question.
- The member's clinical information/medical record will be required for validation of clinical criteria before an approval can be made.
- NIA has a specialized clinical team.
- Peer-to-peer discussions are offered for any request that does not meet medical necessity guidelines.
- Our goal ensure that members are receiving appropriate care.

Member and Clinical Information Required for Authorization

General

 Includes: ordering physician information, member information, rendering provider information, requested examination, etc.

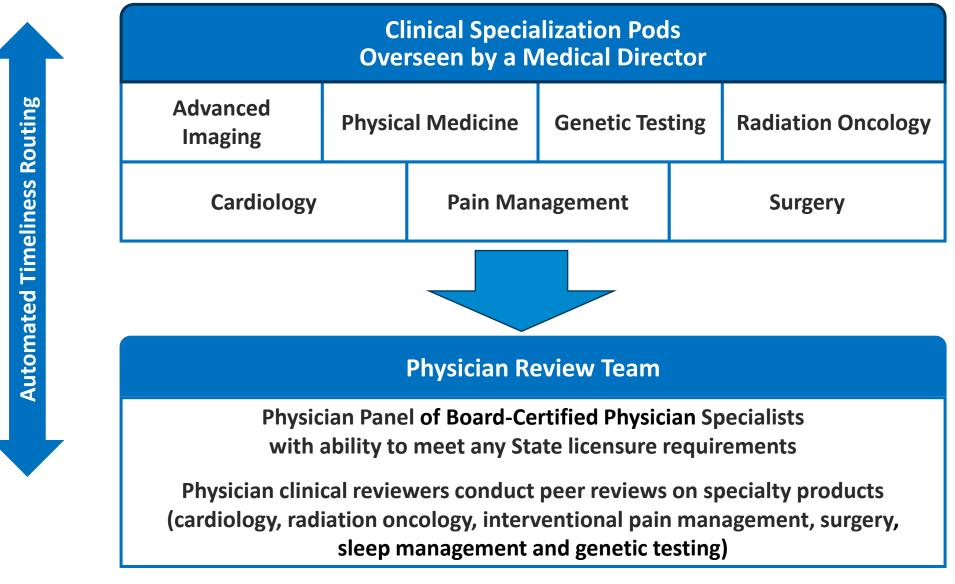
Clinical Information

- Includes clinical information that will justify examination, symptoms and their duration, physical exam findings
- Preliminary procedures already completed (e.g., x-rays, CTs, lab work, ultrasound reports, scoped procedures, referrals to specialist, specialist evaluation)
- Reason the study is being requested (e.g., further evaluation, rule out a disorder)

Refer to the Prior Authorization Checklists on RadMD for more specific information.

Clinical Specialty Team Review





Document Review





NIA may request member's medical records/additional clinical information.




When requested, validation of clinical criteria within the member's medical records is required before an approval can be made.



Ensures that clinical criteria that supports the requested test are clearly documented in medical records.



Helps ensure that members receive the most appropriate, effective care.



NIA to Ordering Physician: Request for Additional Clinical Information

		CC_TRACK	(ING_NUMBER	FAXC
	NIA National Imaging Associates, Inc.			
	1	ABDOME? PLEASE FAX THIS F	N - PELVIS CT ORM TO: 1-800-	784-6864 Date: TODAY
ORD	ERING PHYSICIAN:	REQ_PROVIDER		
FAX	NUMBER:	FAX_RECIP_PHONE	TRACKING NUMBER:	CC_TRACKING_NUMBER
RE:		Authorization Request	MEMBER ID:	MEMBER ID
	IENT NAME:	MEMBER NAME		
	LTH PLAN:	HEALTH_PLAN_DESC		
	ave received your request te, please respond to this f		s we are unable to app	rove based on the information provi
FA aal	on/change w/ bowel or	L <u>ation:</u> ag history of abdominal pain urinary habits, relevant past	medical history- bowe	a mechanism, if relevant, effect el disease or surgery, etc;
		pervic/rectal examinations;	magnostic work-up- st	ibmit reports demonstrating
b)	abnormalities; prior tree Abnormal finding on Provide the office visit	atment/consultation, if any). examination, imaging or la	boratory test: t that documents the a	bnormality found and any needed
	abnormalities; prior tree <u>Abnormal finding on</u> Provide the office visit explanation of the relev <u>Suspicion of cancer</u> : Provide the office visit	atment/consultation, if any). examination, imaging or lander in the imaging of the imaging reportance of the request for abdord consultation notes indicating	boratory test: t that documents the a men/pelvis CT imagin g rationale for suspicio	bnormality found and any needed g n of cancer, along with relevant
c)	abnormalities; prior tree <u>Abnormal finding on</u> Provide the office visit explanation of the relev <u>Suspicion of cancer</u> : Provide the office visit examination, diagnosti possible malignancy <u>History of cancer</u> : Provide the office visit	Atment/consultation, if any). examination, imaging or lanote(s) or lab/imaging reportance to the request for abdoconsultation notes indicating/imaging reports indicating	boratory test: t that documents the a men/pelvis CT imagin g rationale for suspicio the relevance of an im ymptoms or issue and	bnormality found and any needed g n of cancer, along with relevant aging test in further evaluation of a the history; report of the biopsy
c) d)	abnormalities; prior tree <u>Abnormal finding on</u> . Provide the office visit explanation of the relev <u>Suspicion of cancer</u> : Provide the office visit examination, diagnosti possible malignancy <u>History of cancer</u> : <u>Provide the office visit</u> and/or relevant treatmen <u>Pre-operative evaluati</u> Provide the office visit indications. It is usual	Atment/consultation, if any). examination, imaging or la note(s) or lab/imaging repor rance to the request for abdo (consultation notes indicating /imaging reports indicating note describing the current s nt reports that will document ion: note/consultation by the sur	boratory test: t that documents the al men/pelvis CT imagin g rationale for suspicio the relevance of an im ymptoms or issue and t the cell type of the co gical specialist indicati operative evaluation w	bnormality found and any needed g n of cancer, along with relevant aging test in further evaluation of a the history; report of the biopsy ncer and treatment to date. ing the operation planned and ill be ordered by the surgeon in
c) d) e)	abnormalities; prior tree <u>Abnormal finding on</u> . Provide the office visit explanation of the relev <u>Suspicion of cancer</u> : Provide the office visit examination, diagnosti possible malignancy <u>History of cancer</u> : <u>Provide the office visit</u> and/or relevant treatmen <u>Pre-operative evaluati</u> Provide the office visit indications. It is usual	timent/consultation, if any). examination, imaging or la note(s) or lab/imaging report ance to the request for abdo consultation notes indicating /imaging reports indicating note describing the current s at reports that will document interports that will document interports that will document interports that will accurrent s note/consultation by the surry y expected that planned pre- al scheduling so that the two	boratory test: t that documents the al men/pelvis CT imagin g rationale for suspicio the relevance of an im ymptoms or issue and t the cell type of the co gical specialist indicati operative evaluation w	bnormality found and any needed g n of cancer, along with relevant aging test in further evaluation of a the history; report of the biopsy ncer and treatment to date. ing the operation planned and ill be ordered by the surgeon in



A fax is sent to the provider detailing what clinical information that is needed, along with a Fax Coversheet.



We stress the need to provide the clinical information as quickly as possible so we can make a determination.



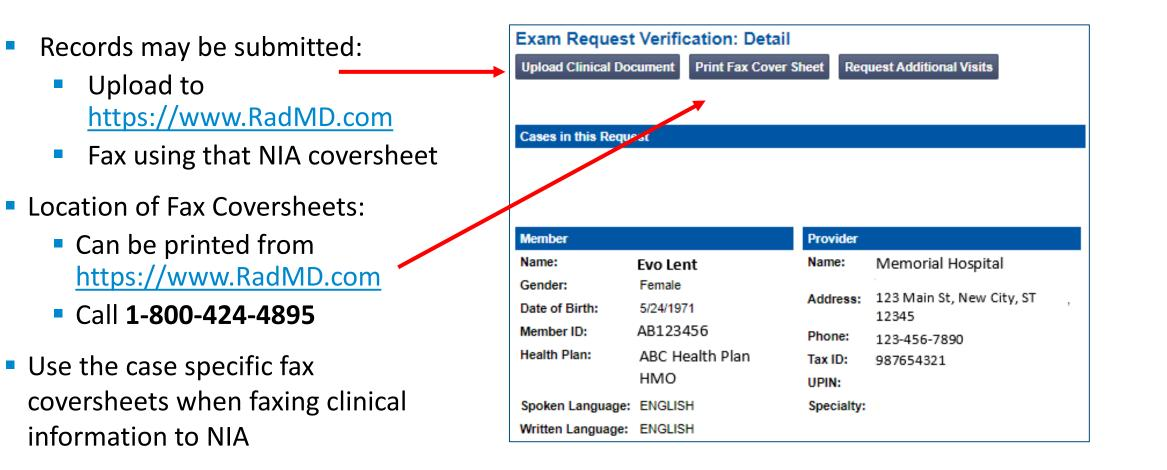
Determination timeframe begins after receipt of clinical information.



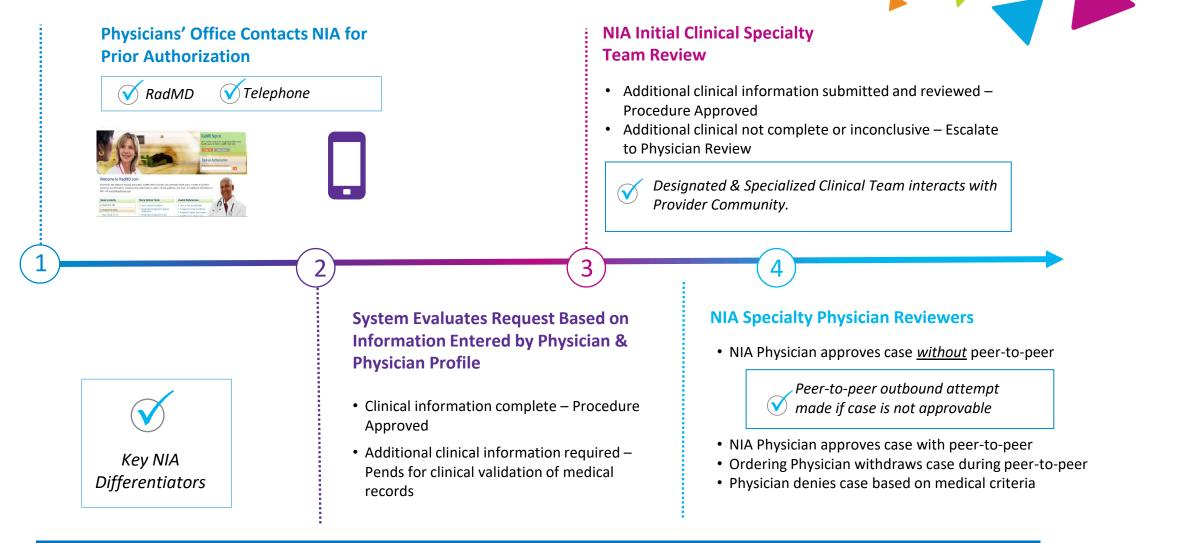
Failure to receive requested clinical information may result in non certification.

Submitting Additional Clinical Information





Clinical Review Process



Generally the turnaround time for completion of these requests is within two business days upon receipt of sufficient clinical information

NIA Urgent/Expedited Authorization Process



Urgent/Expedited MSK Authorization Process

- If an urgent clinical situation exists (outside of a hospital emergency room) during business hours, please call NIA immediately.
- The NIA website <u>https://www.RadMD.com</u> cannot be used for medically urgent or expedited prior authorization requests during business hours. Those requests must be processed by calling the NIA call center at 1-800-424-4895.
- Turnaround time is within 1 Business day not to exceed 72 Business Calendar Hours.

Notification of Determination

Authorization Notification

 Validity Period - Authorizations are valid for:

30 calendar days from the requested date

Denial Notification

- Notifications will include an explanation of what services have been denied and the clinical rationale for the denial
- A peer-to-peer discussion can be initiated once the adverse determination has been made.
- A re-review is available with new or additional information.
- Timeframe for re-review is 5 business days of denial notification
- In the event of a denial, providers are asked to follow the appeal instructions provided in their denial letter.

Claims and Appeals

How Claims Should be Submitted

- Rendering providers/Imaging providers should continue to send their claims directly to Select Health of South Carolina.
- Providers are strongly encouraged to use EDI claims submission.
- Check on claims status by logging on to the Select Health of South Carolina website at <u>https://navinet.navimedix.com/</u>

Claims Appeals Process

- In the event of a prior authorization or claims payment denial, providers may appeal the decision through Select Health of South Carolina OR NIA.
- Providers should follow the instructions on their nonauthorization letter or Explanation of Payment (EOP) notification.

Radiation Safety and Awareness





Studies suggest a significant increase in cancer in dose estimates in excess of 50 mSv



CT scans and nuclear studies are the largest contributors to increased medical radiation exposure





According to the 2019 NCRP Report, a dramatic decrease in average radiation dose per person by as much as 15 – 20% has been demonstrated due to radiation safety and technological advances.

NIA has developed a Radiation Awareness Program designed to create member and physician awareness of radiation concerns



Provider Tools





Available 24/7 (except during

maintenance, performed every third Thursday of the month from 9 pm – midnight PST)



Toll-Free Number 1-800-424-4895 Available Monday - Friday 8:00 AM – 8:00 PM EST

- Request Authorization
- View Authorization Status
- View and manage Authorization Requests with other users
- Upload Additional Clinical Information
- View Requests for additional Information and Determination Letters
- View Clinical Guidelines
- View Frequently Asked Questions (FAQs)
- View Other Educational Documents

Interactive Voice Response (IVR)
 System for authorization tracking

NIA's Website https://www.RadMD.com

RadMD Functionality varies by user:

- Ordering Provider's Office View and submit requests for authorization.
- Rendering Provider Views approved, pended and in review authorizations for their facility. Ability to submit outpatient imaging requests on behalf of ordering provider.

Online Tools Accessed through <u>https://www.RadMD.com</u>:

- NIA's Clinical Guidelines
- Frequently Asked Questions
- Quick Reference Guides
- Checklist
- RadMD Quick Start Guide
- Claims/Utilization Matrices



Registering on RadMD.com To Initiate Authorizations

Everyone in your organization is required to have their own separate username and password due to HIPAA regulations.

STEPS:

- 1. Click the "New User" button on the right side of the home page.
- 2. Select "Physician's office that orders procedures"
- 3. Fill out the application and click the "Submit" button.
 - You must include your e-mail address in order for our Webmaster to respond to you with your NIAapproved username and password.

NOTE: On subsequent visits to the site, click the "Sign In" button to proceed.

Offices that will be both ordering and rendering should request ordering provider access, this will allow your office to request authorizations on RadMD and see the status of those authorization requests.



-- Please Select an Appropriate Description --Physician's office that orders procedures

(2)

3

Facility/office where procedures are performed Health Insurance company Cancer Treatment Facility or Hospital that performs radiation oncology procedures Physicians office that prescribes radiation oncology procedures Physical Medicine Practitioner (PT, OT, ST, Chiro, etc.)

ensure that emails from RadMDS	upport@magellanhealth.com can be	mails from RadMDSupport@magellan received.	health.com. Please check with your email admin
Which of the following best des Please select an appropriate d		What about read-only r	adiology offices
New Account User Information		Your Supervisor	
Choose a Username:			r or CEO of your company, the user's name/email e supervisor's name/email.
First Name:	Last Name:	First Name:	Last Name:
Phone:	Fax:	Phone:	Email:
Email:	Confirm Email:		
Company Name:	Job Title:		
Address Line 1:	Address Line 2:		
City:	State: [[State]	~	
Zip:			

Allows Users the ability to view all approved, pended and in review authorizations for facility **RadMD Sign In** 1 **IMPORTANT** 24/7 online access for imaging facilities and health plans to NIA's RadMD Web site. **Everyone in your organization is required to have their own** separate username and password due to HIPAA regulations. Track an Authorization Designate an "Administrator" for the facility who manages the access for the entire facility.

STEPS:

- 1. Click the "New User" button on the right side of the home page.
- Select "Facility/office where procedures are performed" 2.
- Fill out the application and click the "Submit" button. 3.
 - You must include your e-mail address in order for our Webmaster to respond to you with your NIA-approved username and password.
- New users will be granted immediate access. 4.

NOTE: On subsequent visits to the site, click the "Sign In" button to proceed.

If you have multiple staff members entering authorizations and you want each person to be able to see all approved, pended and in review authorizations, they will need to register for a rendering username and password. Each user will need to complete an application on RadMD. This will allow users to see all approved, pended and in review authorizations under your Tax ID Number. Rendering access will also allow facility to submit outpatient imaging requests on behalf of ordering provider.



-- Please Select an Appropriate Description --Physician's office that orders procedures Facility/office where procedures are performed Health Insurance company Cancer Treatment Facility or Hospital that performs radiation oncology procedures Physicians office that prescribes radiation oncology procedures Physical Medicine Practitioner (PT, OT, ST, Chiro, etc.)

lication for a New Account

Address Line 1:

City:

your account to be activated, you must be able to receive emails from RadMDSupport@magellanhealth.com. Please check with your of the following best describes your company What about read-only radiology offices Your Superviso Unless you are the owner or CEO of your company, the user's name/emai must be different than the supervisor's name/email. Choose a Usernam First Name Last Name **First Name** Last Nam Phone: Eax: Email: Company Name

Confirm Email:	Affiliated Facilities
Job Title:	Facility Tax ID #:
Address Line 2:	Your Tax IDs:
State: [State]	
Sul	bmít



RadMD Enhancements

NIA offers a **Shared Access** feature on our <u>RadMD.com</u> website. Shared Access allows ordering providers to view authorization requests initiated by other RadMD users within their practice.

		Provider Resources	User	•
Request	Resources and Tools			
Exam or specialty procedure	Shared Access			
(including Cardiac, Ultrasound, Sleep Assessment)	Clinical Guidelines			
Physical Medicine Initiate a Subsequent Request	Request access to Tax ID			
Radiation Treatment Plan	News and Updates			
Pain Management				
or Minimally Invasive Procedure				
Spine Surgery or Orthopedic Surgery				
Genetic Testing				
	Login As Username:	Login		
Request Status				
Search for Request	Tracking Number:	Search		
View All My Requests	Forgot Tracking	Number?		

If practice staff is unavailable for a period of time, access can be shared with other users in the practice. They will be able to view and manage the authorization requests initiated on <u>RadMD.com</u>, allowing them to communicate with members and facilitate treatment.

When to Contact NIA

Providers:



Initiating or checking the status of an authorization request	 Website, <u>https://www.RadMD.com</u> Toll-free number 1-800-424-4895 - Interactive Voice Response (IVR) System
Initiating a Peer-to-Peer Consultation	 Call 1-800-424-4895
Provider Service Line	 <u>RadMDSupport@evolent.com</u> Call 1-800-327-0641
Provider Education requests or questions specific to NIA	 Charmaine S. Everett Provider Relations Manager 1-410-953-2615 <u>ceverett@evolent.com</u>

RadMD Demonstration



Confidentiality Statement



The information presented in this presentation is confidential and expected to be used solely in support of the delivery of services to Select Health of South Carolina members. By receipt of this presentation, each recipient agrees that the information contained herein will be kept confidential and that the information will not be photocopied, reproduced, or distributed to or disclosed to others at any time without the prior written consent of Select Health of South Carolina and Evolent Health, LLC.

Thanks

