

## NH Healthy Families Medical Specialty Solutions Program

**Provider Training** 



### Evolent Program Agenda

#### Our Medical Specialty Solutions Program



- Other Program Components
- Provider Tools and Contact Information
- RadMD Demo
- Questions and Answers

### **Evolent**

Connecting Our Brands is About Connecting Care




### Medical Specialty Solutions Prior Authorization Program



 NH Healthy Families will begin a prior authorization program through Evolent for the management of Medical Specialty Solutions Services.




Program start date:
 December 1, 2013



- Observation
- In Office
- Outpatient Hospital



Medicaid



 Evolent will manage services through NH Healthy Families contractual relationships.

### Medical Specialty Solutions


#### Medical Specialty Solutions Procedures Performed Outpatient

- CT/CTA
- MRI/MRA
- PET Scan
- MUGA Scan
- Nuclear Stress Test
- Echocardiography
- Left Heart Catheterization
- Cardiac Implantable Devices (defibrillator, pacemaker)
- Interventional Pain Management Spine
- Physical Medicine (Physical, Occupational, and Speech Therapy)

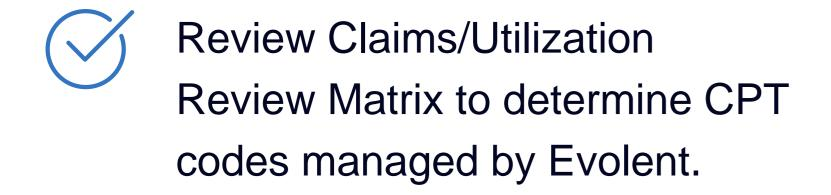
### Exclusions

#### Exclusions

- Hospital Inpatient
- Emergency Room



# CPT Codes Requiring Prior Authorization (Medical Specialty Solutions Example)



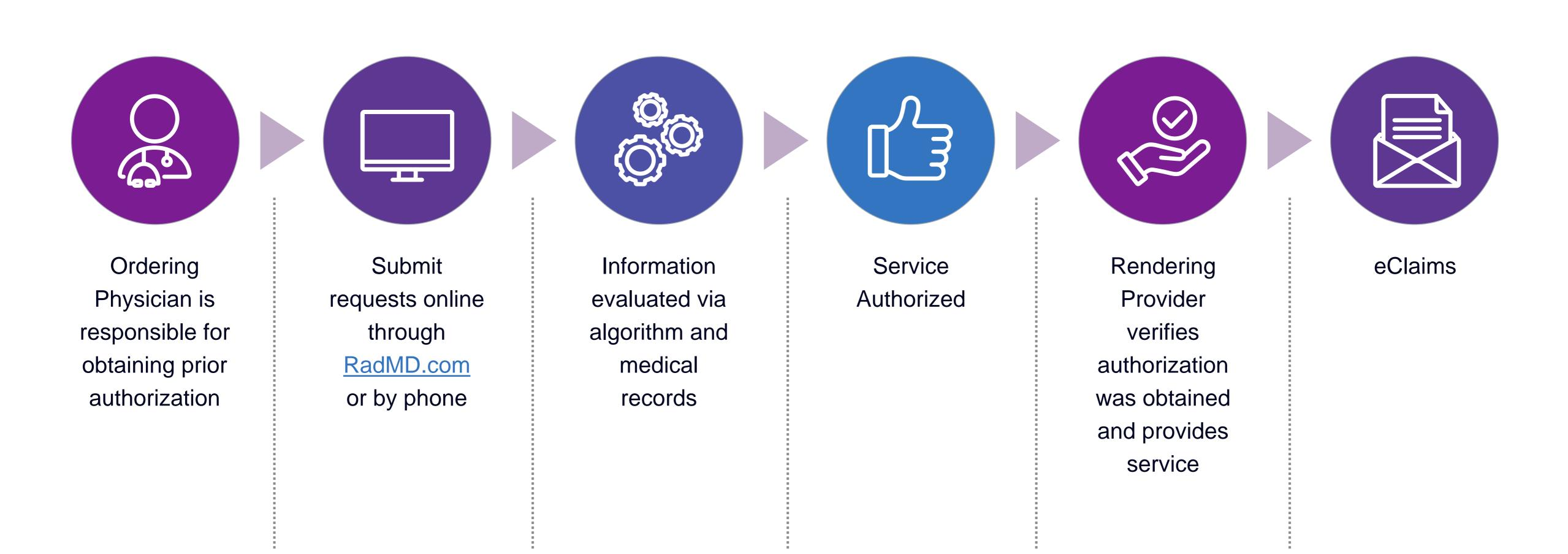


(V)	Located on	RadMD.com

Defer to NH Healthy Families
Policies for Procedures not on
Claims/Utilization Review Matrix.

MEDICAL SPECIALTY SOLUTIONS PROCEDURES						
Procedure Name	Primary CPT Code	Allowable Billed Groupings				
MRI Temporomandibular Joint	70336	70336				
CT Head/Brain	70450	70450, 70460, 70470, +0722T				
CT Orbit	70480	70480, 70481, 70482, +0722T				
CT Maxillofacial/Sinus	70486	70486, 70487, 70488, 76380, +0722T				
CT Soft Tissue Neck	70490	70490, 70491, 70492, +0722T				

### Prior Authorization Process Overview

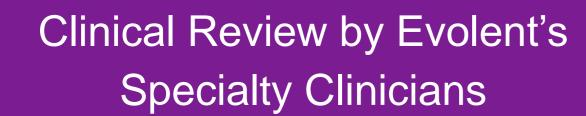


### Evolent's Clinical Foundation & Review

Clinical guidelines
are the foundation

Clinical Algorithms collect
pertinent information

Fax/Upload Clinical Information
(upon request)



Peer-to-Peer Discussion

- Clinical guidelines were developed by practicing specialty physicians, through literature reviews and evidenced-based research. Guidelines are reviewed and mutually approved by NH Healthy Families and Evolent Medical Officers and clinical experts. Clinical Guidelines are available on <a href="RadMD.com">RadMD.com</a>
- Algorithms are a branching structure that changes depending upon the answer to each question.
- The member's clinical information/medical record will be required for validation of clinical criteria before an approval can be made.
- Evolent has specialized clinical teams.
- Peer-to-peer discussions are offered for any request that does not meet medical necessity guidelines.
- Our goal ensure that members are receiving appropriate care.

# Authorization for Medical Specialty Solutions

**Special Information** 

- Ordering physician information, member information, rendering provider information, and requested examination.
- Clinical information that will justify examination, symptoms and their duration, and physical exam findings.
- Preliminary procedures already completed (i.e., x-rays, CT's, lab work, ultrasound reports, scoped procedures, referrals to specialist, specialist evaluation.
- Reason the study is being requested (i.e., further evaluation, rule out a disorder).
- Refer to Prior Authorization Checklists on RadMD for more specific information.

### Evolent to Physician: Request for Clinical Information



A fax is sent to the provider detailing what clinical information that is needed, along with a fax coversheet.



We stress the need to provide the clinical information as quickly as possible so we can make a determination.



Determination timeframe begins after receipt of clinical information.



Failure to receive requested clinical information may result in non certification.

#### CC\_TRACKING\_NUMBER

FAXC

#### ABDOMEN - PELVIS CT PLEASE FAX THIS FORM TO: 1-800-784-6864

Date: TODAY

ORDERING PHYSICIAN:	REQ_PROVIDER				
FAX NUMBER:	FAX_RECIP_PHONE	TRACKING NUMBER:	CC_TRACKING_NUMBER		
RE:	Authorization Request	MEMBER ID:	MEMBER_ID		
PATIENT NAME:	MEMBER_NAME				
HEALTH PLAN:	HEALTH_PLAN_DESC				
We have received your request for Abdomen - Pelvis CT. As we are unable to approve based on the information provided					
to date, please respond to this fax as soon as possible.					

#### Study Requested was: Abdomen - Pelvis CT For documentation ALWAYS PROVIDE:

- 1. The most recent office visit note
- 2. Any office visit note since initial presentation of the complaint/problem requiring imaging
- Any supporting documentation such as diagnostic or imaging reports that corroborate abnormalities
  or the requirement for follow-up imaging

Further specifics and examples are listed below:

FAX\_QUESTIONS\_ADDL

aaIfaddlfaxquestions

#### a) Abdominal pain evaluation:

Provide details regarding history of abdominal pain (history- onset, trauma mechanism, if relevant, effect on/change w/ bowel or urinary habits, relevant past medical history- bowel disease or surgery, etc; examination, including pelvic/rectal examinations; diagnostic work-up- submit reports demonstrating abnormalities; prior treatment/consultation, if any).

#### b) Abnormal finding on examination, imaging or laboratory test:

Provide the office visit note(s) or lab/imaging report that documents the abnormality found and any needed explanation of the relevance to the request for abdomen/pelvis CT imaging

#### c) Suspicion of cancer:

Provide the office visit/consultation notes indicating rationale for suspicion of cancer, along with relevant examination, diagnostic/imaging reports indicating the relevance of an imaging test in further evaluation of a possible malignancy

#### d) <u>History of cancer:</u>

Provide the office visit note describing the current symptoms or issue and the history; report of the biopsy and/or relevant treatment reports that will document the cell type of the cancer and treatment to date.

#### e) <u>Pre-operative evaluation</u>:

Provide the office visit note/consultation by the surgical specialist indicating the operation planned and indications. It is usually expected that planned pre-operative evaluation will be ordered by the surgeon in conjunction with surgical scheduling so that the two coincide within a four week/30 day period.

#### f) Post-operative evaluation:

CC\_TRACKING\_NUMBER

FAXC

### Submitting Additional Clinical Information



Records may be submitted:

- Upload to <u>RadMD.com</u>
- Fax using Evolent coversheet



Location of Fax Coversheets:

- Can be printed from RadMD.com
- Call 1-800-443-5733



Use the case specific fax coversheet when faxing clinical information to Evolent



### Clinical Specialty Team



Clinical Specialization Pods Overseen by Medical Director

Physician Review Team consists of Physician Panel of Board-Certified Physician Specialists to meet State licensure requirements

Physician clinical reviewers conduct peer reviews on specialty products

### Clinical Review Process

✓ Key Evolent differentiator

**Evolent Initial Clinical Specialty Team Review**  Additional clinical information submitted and reviewed – Procedure Approved Physicians' Office Additional clinical not complete or **Contacts Evolent for** inconclusive – Escalate to Physician Review **Prior Authorization** ✓ Designated & Specialized Clinical Team ✓ RadMD interacts with Provider Community ✓ Telephone **Request Evaluated Evolent Specialty Physician Reviewers Based on Information** • Evolent Physician approves case without peer-to-peer **Entered** ✓ Peer-to-peer outbound attempt made if case is not Additional clinical approvable information required Evolent Physician approves case with peer-to-peer Ordering Physician withdraws case during peer-to-peer Physician denies case based on medical criteria Generally, the turnaround time for completion of these **LEGEND** requests is within two or three business days upon

receipt of sufficient clinical information

### Urgent/Expedited Authorization Process

- If an urgent clinical situation exists (outside of a hospital emergency room) during business hours, please call Evolent immediately.
- The Evolent website RadMD.com cannot be used for medically urgent or expedited prior authorization requests during business hours. Those requests must be processed by calling the Evolent call center at 1-800-443-5733.
- Turnaround time is within 1 business day not to exceed 72 calendar hours.

### Authorization Validity Period

Authorizations are valid for: 30 days from the date of service. If there is no date of service, then 30 days from the approved prior authorization request.

### Denial Notification

- Notifications include an explanation of services denied and the clinical rationale.
- A peer-to-peer discussion can be initiated prior to the final determination.
- Re-review is not allowed.
- In the event of a denial, providers are asked to follow the instructions provided in their denial letter.

### Claims and Appeals

#### **Claims Process:**

- Providers should continue to submit their claims to NH Healthy Families.
- Providers are strongly encouraged to use EDI claims submission.
- Check on claims status by logging on to NH Healthy Families website at <a href="nhhealthyfamilies.com/">nhhealthyfamilies.com/</a>

#### **Appeals Process:**

- In the event of a prior authorization or claims payment denial, providers may appeal the decision through NH Healthy Families.
- Providers should follow the instructions on their non-authorization letter or Explanation of Payment (EOP) notification.

### Radiation Safety and Awareness



Studies suggest a significant increase in cancer in dose estimates in excess of 50 mSv.

1mSv = 4 months of natural exposure/50 chest x-rays



CT scans and nuclear studies are the largest contributors to increased medical radiation exposure.



According to the 2019 NCRP Report, a dramatic decrease in average radiation dose per person by as much as 15 – 20% has been demonstrated due to radiation safety and technological advances.



Evolent has developed a Radiation Awareness Program designed to create member and physician awareness of radiation concerns.

### Radiation Awareness Program



Identification of High Exposure Members.



Point of Services Provider Notification and Opportunities for Provider Education.



Promote Member Awareness and Education.

#### Provider Tools

- Request Authorization
- View Authorization Status
- View and manage Authorization Requests with other users
- Upload Additional Clinical Information
- View Requests for additional Information and Determination Letters
- View Clinical Guidelines
- View Frequently Asked Questions (FAQs)
- View Other Educational Documents

 Interactive Voice Response (IVR) System for authorization tracking



Available 24/7



1-800-443-5733

Available Monday - Friday 8:00 AM - 8:00 PM EST

### **Evolent Website**

#### RadMD.com

#### RadMD Functionality varies by user:

- Ordering Provider's Office
  - View and submit requests for authorization.
- Rendering Provider
  - View approved, pended and in review authorizations for their facility.

#### Online Tools Available on RadMD

- Evolent's Clinical Guidelines
- Frequently Asked Questions
- Quick Reference Guides
- RadMD Quick Start Guide
- Claims/Utilization Matrices



# RadMD New User Application Process - Ordering

#### STEPS

- 1. Click the "New User" button on the right side of the home page.

  NOTE: On subsequent visits to RadMD, click the "Sign In" button to proceed.
- 2. Under the Appropriate Description dropdown select "Physician's office that orders procedures".
- 3. Complete the application and click "Submit".
- 4. Open email from Evolent webmaster with new user password instructions.

#### **IMPORTANT**

- · Users are required to have their own separate username and password due to HIPAA regulations.
- Offices that are both ordering and rendering procedures should request ordering provider access. This will allow you to request authorization on RadMD and see the status of requests.



-- Please Select an Appropriate Description -Physician's office that orders procedures
Facility/office where procedures are performed
Health Insurance company
Cancer Treatment Facility or Hospital that performs radiation oncology procedures
Physicians office that prescribes radiation oncology procedures
Physical Medicine Practitioner (PT, OT, ST, Chiro, etc.)

# RadMD New User Application Process - Rendering

#### STEPS

- 1. Click the "New User" button on the right side of the home page.

  NOTE: On subsequent visits to RadMD, click the "Sign In" button to proceed.
- 2. Under the Appropriate Description dropdown select "Facility/office where procedures are performed".
- 3. Complete the application and click "Submit".
- 4. Open email from Evolent webmaster with new user password instructions.

#### **IMPORTANT**

- Users are required to have their own separate username and password due to HIPAA regulations.
- Designate an "Administrator" for the facility who manages access for users.
- If multiple staff members entering authorizations need to view approved, pended, and in-review authorization requests, they will each need to complete and submit a new user application. The account administrator is responsible for granting rendering access for each employee.

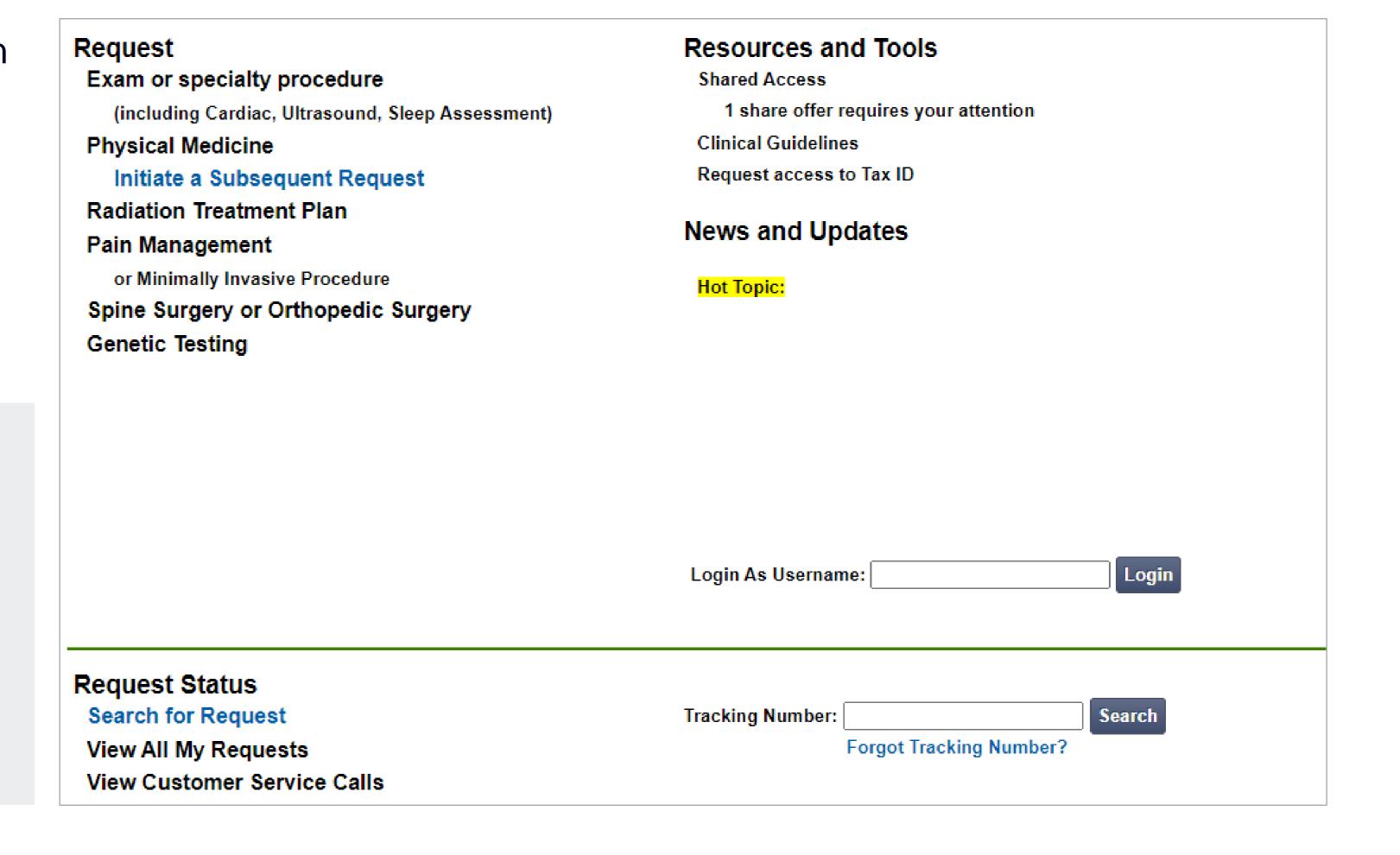


-- Please Select an Appropriate Description -Physician's office that orders procedures
Facility/office where procedures are performed
Health Insurance company
Cancer Treatment Facility or Hospital that performs radiation oncology procedures
Physicians office that prescribes radiation oncology procedures
Physical Medicine Practitioner (PT, OT, ST, Chiro, etc.)

### Shared Access

Evolent offers a Shared Access feature on our RadMD.com website. Shared Access allows ordering providers to view authorization requests initiated by other RadMD users within their practice.

If practice staff is unavailable for a period of time, access can be shared with other users in the practice. They will be able to view and manage the authorization requests initiated on <a href="RadMD.com">RadMD.com</a>, allowing them to communicate with members and facilitate treatment.



### When to Contact Evolent

Initiating or checking the status of an authorization request

- Website: RadMD.com
- 1-800-443-5733

Initiating a Peer-to-Peer Consultation

1-800-443-5733

**Provider Service Line** 

- RadMDSupport@Evolent.com
- Call 1-800-327-0641

Provider Education requests or questions specific to Evolent

Seth Cohen PT, DPT
Senior Manager, Provider Relations
1-410-953-2418 • seth.cohen@evolent.com

### RadMD Demonstration



### THANK YOU!

EVOLENT DOES NOT ALLOW ANY THIRD PARTIES TO USE EVOLENT OR EVOLENT CLIENT DATA FOR ANY PURPOSE OTHER THAN PROVIDING SERVICES ON BEHALF OF EVOLENT OR EVOLENT CLIENTS.